



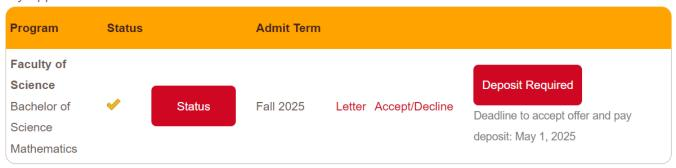
We are excited for you to join our UCalgary community!

Below are the steps required to accept your offer of admission and pay your deposit.

Accepting your offer

1. In your Student Centre under the "My Applications" section, click on the "Accept/Decline" link. Please note that if you've received an offer to a program that is not your first-choice program, you're able to accept that offer and still be considered for your first choice, provided there is still space in the program at the time you meet the requirements. Learn more about program choices and alternate offers.

My Applications



2. After reviewing your offer details, click on the link to "ACCEPT/DECLINE"


Accept Admission

We are pleased to grant you admission to the following program(s). Note that once you accept or decline admission to a particular program it will no longer appear on this page. Select the program you would like to accept or decline.

	Term	Academic Career	Program	Application Number	ACCEPT/DECLINE	Degree
į	Fall 2025	Undergraduate Science 42		42722367	ACCEPT/DECLINE Bachelor of Science	
		Programs	Bachelor			

3. Select either "I Accept Admission" or "I Decline Admission"

Accept Admission



Bachelor of Science (Degree Stream) Mathematics (Major)

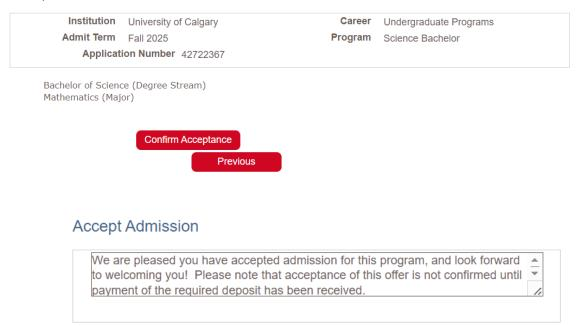
Select either the Accept or Decline button to indicate your choice. You will then be asked to confirm your decision. Select the Previous button if you do not wish to make a selection at this time.

Previous



4. Confirm your acceptance by selecting "Confirm Acceptance"

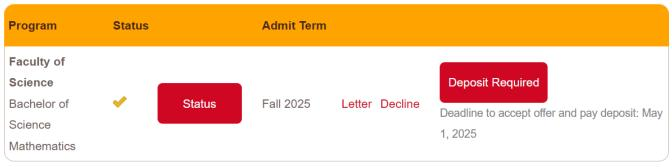
Accept Admission



Admission Deposit Payment Options

5. Once you've accepted your offer of admission, the Accept/Decline link will be replaced with a Decline link. This allows you to decline your offer later if you change your mind about attending.

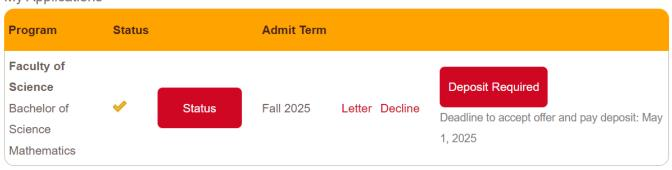
My Applications



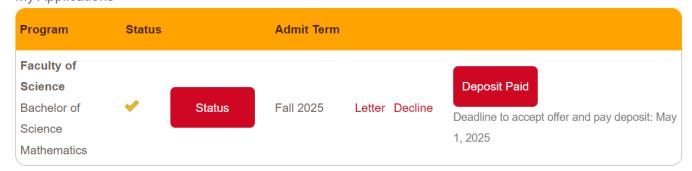
Paying your deposit

1. A non-refundable deposit is required to confirm your admission offer and register in courses. This deposit will be applied to your fees for your first semester. Your deposit due date will show under the 'Deposit Required box' beside your application.

My Applications



- 2. Please visit the Office of the Registrar website for details and options about how to pay your deposit.
 - a. Online banking is the preferred method of payment if you have a Canadian bank account
 - b. International Funds Transfer is the most efficient payment process if you do not have a Canadian bank account
- When your deposit is successfully paid, your application section will indicate "Deposit Paid"
 My Applications



4. You can check the status of your payment under the "My Financials" section of your Student Centre. When the payment is received, your Account Summary will show the deposit amount as excess for the fall semester.