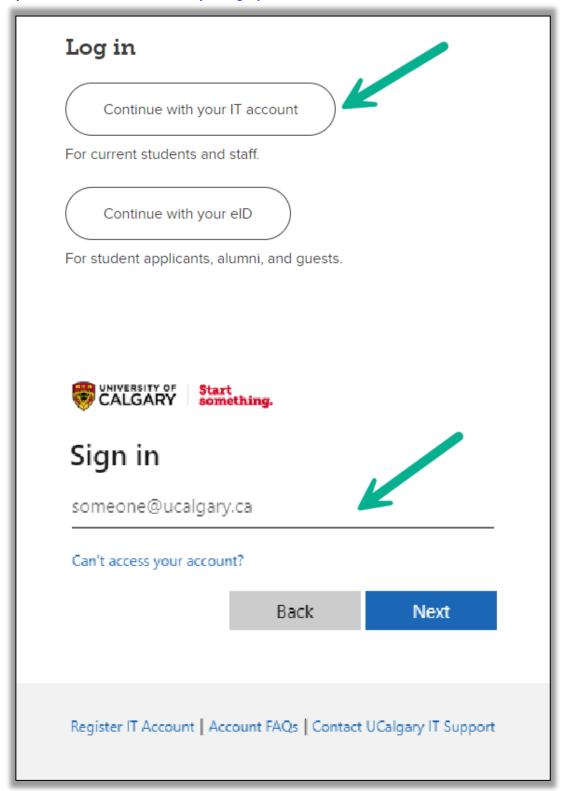
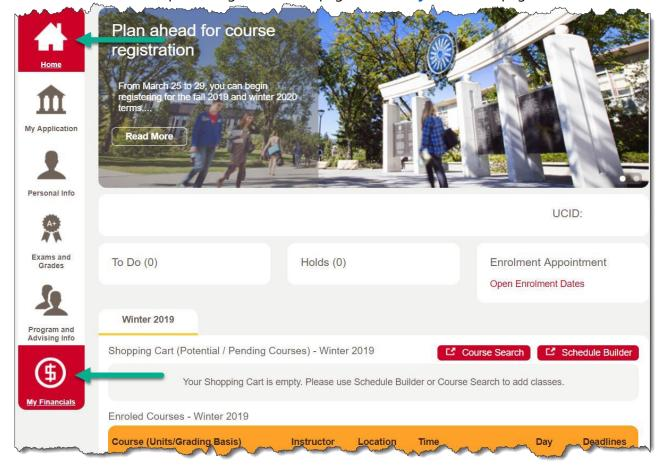


1. Log into your UofC Student Portal (my.ucalgary.ca)



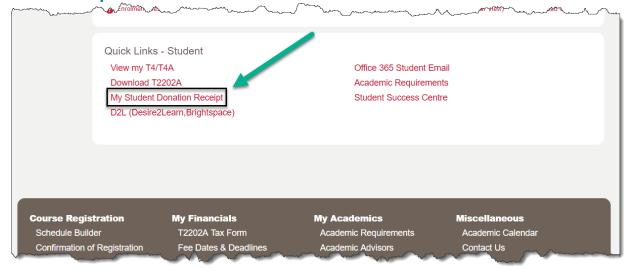
Donation Tax Receipt March 2024

2. You can access tax receipts through the **Home** page OR the **My Financials** page.



3. HOME page access:

Scroll to the bottom of the page to the **Quick Links – Student** section and select **My Student Donation Receipt**.



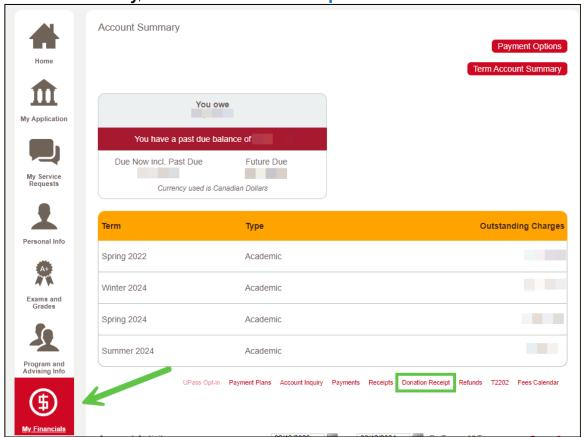




Donation Tax Receipt March 2024

MY FINANCIALS page access:

Under **Account Summary**, click on the **Donation Receipt** link.

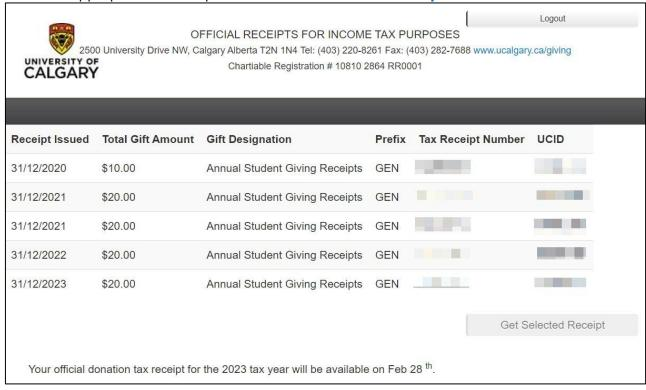







Donation Tax Receipt March 2024

4. Select the appropriate tax receipt and click on **Get Selected Receipt**.



5. You will need to **disable your pop-up blocker** as the tax receipt will open in a new tab/window. Please note that generating the document can take several minutes.



End of Procedure. For further questions, please contact Enrolment Services.